

www.ecomatik.de

- Plant Growth
- Sap Flow
- Leaf Temperature
- Soil Moisture

ECOMATIK GmbH Muenchner Str. 23 D-85221 Dachau/Munich Germany

Phone +49 8131 260738
Fax +49 8131 260736
Website www.ecomatik.de
Mail sales@ecomatik.de

Dendrometers Page 1-14 Highly precise, flexible and convenient instruments for continuous measurement of changes in radius, diameter, circumference and length of various plant parts, e.g. Stem, root or fruit.
Sap Flow Sensors SF-L: Highly accurate Sap Flow Sensor SF-G: The conventional thermal dissipation probe (TDP) developed by Granier.
Leaf Sensors (NEW MODELS) Extremely lightweight and precise sensors for continuous measurements of leaf and air temperature.
Equitensiometers Page 23-26 Highly accurate and maintenance-free instrument for measuring soil matric potential (plant relevant availability of soil water, 0 to -15 bar).
Worldwide References Page 27-28

Dendrometer *

www.ecomatik.de

Well proven instruments for high precision applications in environmental research

Ecomatik dendrometers continuously measure growth (e.g. stem, root, fruit, etc.) and water status related diameter variation of plants in response to their growth environment. Recorded with the same high temporal resolution as e.g. meteorological parameters, dendrometer signals allow the direct attribution of yield changes, biomass allocation or plant water status to the corresponding driving environmental factors (e.g. drought stess). Ecomatik dendrometers are hence widely used and well proven instruments in different fields of plant physiological and environmental research.

Efficient tools for new applications in precision farming

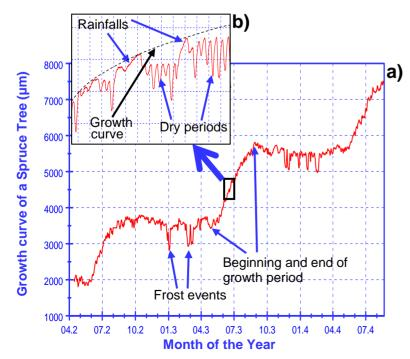
Technological advances and new applications in the field of precision agriculture benefit substantially from findings in plant physiological basic research. For example, understanding the relationship between dendrometer signals and plant water status. This relationship allows to make use of the simple, cost and energy efficient method of electronic dendrometry to continuously monitor plant water status and, where applicable, the automated control of irrigation. Together with the possibility of continuous growth monitoring (e.g. stem, root, fruit, etc.), electronic dendrometry provides crucial data for more precise yield projections and optimization of water use efficiency in production.

Applications

- Monitoring of growth processes of plants and fruits
- Monitoring of plant water status, i.a. in the context of:
 - ecological research
 - irrigation control
 - building activities affecting the ground water table
- Examination of the influence of environmental factors on plant growth
- Precise dating of beginning and end of the growing season
- Precise determination of the occurrence of frost events
- Estimation of the water content and water storage pools in plants (in combination with sap flow measurement the transpiration can be calculated continuously)
- Monitoring and investigation of the stability of road and park trees or branches
- water loss of fruits and vegetables during storage

Benefits of Ecomatik Dendrometers

- Technically mature equipment with more than 15 years of worldwide use in over 60 countries (polar to tropical regions, high elevation sites, underwater, in soil)
- High resolution of up to 0.2 microns (depending on data logger)
- Temperature effect compensated
- Large selection for different measurement requirements: radius, diameter, circumference, fruit, roots, vegetables, vertical changes
- Low power consumption, allowing more than one year of continuous records only with an internal battery (in combination with the Dendrometer logger DL18, provided by Ecomatik)
- Compatible with all popular data loggers (e.g. Campbell, Delta-T, Datataker, as well as certain Arduinobased logging systems).



Data sample: How a typical dendrometer curve looks like

At the monthly time scale (Fig. a), continuous data reveals intra- and inter-annual differences in dynamics of diameter growth, i.e. beginning and end of the growth period and rate of diameter increment (slope). At the diurnal time scale (Fig. b) the course of diameter variation reveals periods transpirational water demand with significant depletion of stem water storage (during dry periods) as indicated by strong shrinking and swelling of the trunk (high diurnal diameter amplitudes). During rainfalls transpirational water consumption is marginal and water storage pools are replenished as indicated by dampened diurnal amplitudes and the return of the diameter to the growth curve. (For further reading klick: 1, 2, 3, 4, 5; or cf. literature list at the end of the dendrometer section of this catalog). The occurrence of frost events is indicated by strong transient diameter decreases during winter (Fig. a).

^{*} including several patented parts and techniques

www.ecomatik.de

Available Dendrometer Types

Diameter dendrometers (small - large stems)

Diameter dendrometers (smail – large stems)			
Name	Abbreviation	For diameter of	
Diameter dendrometer small	DD-S1	0-5 cm	
Diameter dendrometer small (quick mount version)	DD-S2	0-5 cm	
Diameter dendrometer large	DD-L1	3-30 cm	
Diameter dendrometer large (for fast growing species)	DD-L2	3-30 cm	
Diameter dendrometer large (for very fast growing species)	DD-L3	3-30 cm	
Diameter dendrometer (rugged)	DDW	3-20 cm	

Radius dendrometers (medium – very large stems)

Name	Abbreviation	For diameter of
Radius dendrometer	DR1	>8 cm
Radius dendrometer (for fast growing species)	DR2	>8 cm
Radius dendrometer (with one instead of two mounting screws)	DR3	>5 cm
Radius dendrometer rugged	DRW	>8 cm

Circumference dendrometers (medium – very large stems)

Name	Abbreviation	For diameter of
Circumference dendrometer 1	DC1	5-30 cm
Circumference dendrometer 3	DC3	>5 cm
Circumference dendrometer 4 (for fast growing species)	DC4	>5 cm

Fruit and Vegetable dendrometers (small - large fruits)

Name	Abbreviation	For diameter of
Fruit, vegetable dendrometer (for small sized or slow growing fruits/vegetables)	DF1	0-11 cm (larger or smaller frame on request)
Fruit, vegetable dendrometer (small/medium sized and fast growing fruits and vegetables)	DF2	0-11 cm (larger or smaller frame on request)
Fruit, vegetable dendrometer (for fast growing fruits/vegetables)	DF3	0-11 cm (larger or smaller frame on request)

Dendrometers for special applications

Name	Abbreviation	For diameter of
Roots and aquatic Plants dendrometer	DRO	0-5 cm
Vertical dendrometer	DV	>8 cm

^{*} including several patented parts and techniques

DR Radius Dendrometer

www.ecomatik.de







DR-Type dendrometers are fixed with one (DR3) or two special screws (DR1 and DR2), anchored in the trunk wood. The changes outside of the trunk wood correspond to radial growth and water status related, diurnal diameter variation. The arrangement ensures high stability for long-term measurements.

Advantages

- Stability against wind, snow, falling branches and fruits
- Low contact pressure at the measuring point
- Suitable for large trees (diameter> 8 cm)
- Ideal for long-term measurement, with less possibilities for maintenance

Limits

- Trunk is injured by drilling (the damage can be minimized by tree resin)
- Suitable only for larger trees (diameter > 5 or 8 cm)

Delivery

■ Complete with 5 m cable

Options / Ordering Information

- Cable extension (please specify in meters)
- Installation tools (tree resin, hand drill)
- Data Logger

	Radius dendrometer			
Name of the Sensor	Type DR1 (former name DR)	Type DR3	Type DR2	
Scope of application	slow/normal gr	owing species	fast growing species	
Suitable for plant diameter	> 8 cm	> 5 cm	> 8 cm	
Range of the senor	11 r		25.4mm	
Resolution			ite. Resolution of the sensor readings is nected data logger, e.g.	
	CR1000:1.5 µm		CR1000: 3.3 µm	
			Dendrometer logger DL18: 0.5 µm	
	Dendrometer dependent:			
	Max. ± 4.5% of reading (stable offset)		Max. ±1.97% of reading (stable offset)	
Accuracy	Data logger dependent, e.g.:		ependent, e.g.:	
	CR1000:±(0.04% of Dendrometer logger	reading+4.4µm)	CR1000:±(0.04% of reading+10µm) Dendrometer logger DL18: ±0.1%	
Temperature coefficient of the sensor	< 0.2 µm / °C in the whole range			
Linearity	<1%		< 0.7%	
Environment	Outdoor condition: -25 to 70°C air temperature, 0 to 100% relative air humidity			
Weight of the sensor without cable	13 g		33 g	
Power supply	Stabilized Vex of 0.5 – 10 VDC, power consumption practically zero			
Material	Stainless steel and Aluminium			
Cable length	5 m, extendable up to 100 m			

DRW Radius Dendrometer Rugged

www.ecomatik.de



The DRW is the ruggedized version of the DR1 dendrometer type. In addition to the features of the simple DR1 version, the DRW dendrometer is modified for the use under especially harsh environmental conditions. A soft, weather-resistant rubber coating, protects the whole sensor from ingress of water and solid particles.

Advantages (additionally to DR type)

- Suitable for measurements underwater, under snow cover and under heavy exposure to dust (e.g. volcanic ashes, desert dust, etc.)
- Suitable under exposure to corrosive seawater spray

Limits

- Trunk is injured by drilling (the damage can be minimized by tree resin)
- Suitable only for larger trees (diameter > 8 cm)

Delivery

■ Complete with 5 m cable

Options / Ordering Information

- Cable extension (please specify in meters)
- Installation tools (tree resin, hand drill)
- Data Logger

Name	Rugged Radius Dendrometer (DRW)
Suitable for plant size	Diameter > 8 cm
Range of the sensor	11 mm
Accuracy	Dendrometer: stable offset ±4.5% Logger dependent, e.g.: CR1000: ± (0.04%+4.4 µm) DL18: ±0.1%
Resolution	0.2 - 2.6 µm (dependent on data logger used)
Linearity	<1%
Thermal expansion coefficient of sensor	<0.2 μm/K
Operating conditions	Air temperature:-25 to 70 °C, air humidity: 0 to 100%

DD-S Diameter Dendrometer Small

www.ecomatik.de









The DD-S Type dendrometers are designed specifically for agricultural plants, small trees and branches (diameter < 5 cm). Due to the optimized mounting method, the dendrometer provides stable readings also for very small plants. The sensor remains stable fixed at the measuring point without exerting excessive pressure on the measuring point. The sensor is available in two versions: DD-S1 with standard mounting frame, DD-S2 with quick mount frame

Advantages

- Suitable for small trees and agricultural plants
- Plants do not have to bear the weight of the dendrometer (with separate support construction for very small and delicate plants)
- No injury to plants
- Minimal contact pressure on the plant
- Stability against wind, snow, falling small branches and small fruits
- Plant size specific ordering possible within the 0 to 5 cm diameter range

Delivery

- Complete with 5 m cable
- Fixing materials and installation tools (wrench)

Options / Ordering Information

- Cable extension (please specify in meters)
- If necessary, different frame size
- Data Logger

Limits

 Not suitable for diameter greater than 5 cm (see Type DD-L)

Technical specifications			
	Diameter dendrometer small		
Name of the Sensor	Type DD-S1 (former name DD-S)	Type DD-S2	
	slow/normal growing, woody and herbaceous species		
Scope of application	standard mounting frame	fast, toolless installation	
Suitable for plant size	Diamete	er 0-5 cm	
Range of the senor	11	mm	
Resolution	The resolution of the sensor itself is infinite. Resolution of the sensor readings is determined by the connected data logger, e.g. CR1000 (differential w/i): 1.5 µm Dendrometer logger DL18: 0.2 µm		
Accuracy	Dendrometer dependent: max. ±4.5% of reading (stable offset) Logger dependent, e.g.: CR1000: ± (0.04% of reading +4.4 µm) Dendrometer logger DL18: ±0.1%		
Temperature coefficient of the sensor	< 0.2 µm / °C in the whole range		
Linearity	<1%		
Environment	Outdoor condition: -25 to 70°C air temperature, 0 to 100% relative air humidity		
Weight of the sensor	13 g without cable	15 g without cable	
Power supply	Stabilized Vex of 0.5 – 10 VDC, power consumption practically zero		
Material	Stainless steel and Aluminium		
Cable length	5 m, extendable up to 100 m		

DD-L Diameter Dendrometer Large

www.ecomatik.de







DD-L type dendrometers are mounted at the plant with two elastic, and uv-resistant rubber belts. With this easy and very stable fixation, the sensor remains at the desired measuring point, without exerting excessive pressure on the stem. The sensor is available in three versions: DD-L1 with standard measuring range of 11 mm for slow and normal growing species and DD-L2 and DD-L3 with increased measurement range of 25 mm and 50 mm respectively, for fast growing species. Both models are suitable for stem diameters between 3-30 cm.

Advantages

- Suitable for diameter 3-30 cm
- No injury to plants
- Minimal load on the target
- Stability against wind, snow, falling small branches and small fruits
- Plant size specific ordering possible within the 3 to 30 cm diameter range

Delivery

- Complete with 5 m cable
- Fixing materials and installation tools (wrench)

Options / Ordering Information

- Cable extension (please specify in meters)
- If necessary, different frame size
- Data Logger

Limits

■ Not suitable for diameter greater than 30 cm

	Diameter Dendrometer Large		
Name of the Sensor	Type DD-L1	Type DD-L2	Type DD-L3
	(former name DD-L)		
Scope of application	slow/normal growing species	fast growin	g species
Suitable for plant diameter		stem diameter 3-30 cm	
Range of the senor	11 mm	25.4 mm	50.8 mm
		The resolution of the sensor itself is infinite. Resolution of the sensor readings is determined by the connected data logger, e.g.	
Resolution	00400045	1004000 0 0	LOD4000 0 0
	CR1000:1.5 µm	CR1000: 3.3 µm	CR1000: 6.6 µm
	Logger DL18: 0.2 µm	Logger DL18: 0.5 µm	Logger DL18: 1.0 µm
	Many 4 50/ of no oding	Dendrometer dependent:	Mary 10 000/ of magalines
	Max. ± 4.5% of reading	Max. ±1.97% of reading	Max. ±0.98% of reading
	(stable offset)	(stable offset)	(stable offset)
Accuracy	Data logger dependent, e.g.:		
	CR1000:±(0.04% of	CR1000:±(0.04% of	CR1000:±(0.04% of
	reading+4.4µm)	reading+10µm)	reading+20µm)
	Dendrometer logger	Dendrometer logger DL18:	Dendrometer logger
	DL18: ±0.1%	±0.1%	DL18: ±0.1%
Temperature coefficient	< 0.2 μm / °C in the whole range		
of the sensor	-		
Linearity	<1%	< 0.7%	< 0.5%
Environment	Outdoor condition: -25 to 70°C air temperature, 0 to 100% relative air humidity		
Weight of the sensor	42.5	22.7	27.5
without cable	13 g	33 g	37 g
Power supply	Stabilized Vex of 0.5 – 10 VDC, power consumption practically zero		
Material	Stainless steel and Aluminium		
Cable length	5 m, extendable up to 100 m		

DDW Diameter Dendrometer Rugged

www.ecomatik.de



The DDW is the ruggedized version of the DD-L1 dendrometer type. In addition to the features of the DD-L1 version, the DDW dendrometer is modified for the use under especially harsh environmental conditions. A soft, weather-resistant rubber coating, protects the whole sensor from ingress of water and solid particles.

Advantages (additionally to DD-L type)

- Suitable for measurements underwater, under snow cover and under heavy exposure to dust (e.g. volcanic ashes, desert dust, etc.)
- Suitable under exposure to corrosive seawater spray
- Plant size specific ordering possible within the 3 to 20 cm diameter range

Limits

Not suitable for diameter greater than 20 cm

Delivery

- Complete with 5 m cable
- Fixing materials and installation tools (wrench)

Options / Ordering Information

- Cable extension (please specify in meters)
- If necessary, different frame size
- Data Logger

Technical specifications

Name	Rugged Diameter Dendrometer Large (DDW)
Suitable for plant size	Diameter 3-20 cm (range on request extendable)
Range of the sensor	11 mm
Accuracy	Dendrometer: stable offset ±4.5% Logger dependent, e.g.: CR1000: ± (0.04%+4.4 µm) DL18: ±0.1%
Resolution	0.2 - 2.6 µm (dependent on data logger used)
Linearity	1%
Thermal expansion coefficient of sensor	<0.2 μm/K
Operating conditions	Air temperature:-25 to 70 °C, air humidity: 0 to 100%

DC1 Circumference Dendrometer



The Circumference Dendrometer 1 is the simple version for the measurement of circumference changes of plants. The sensor is mounted by means of a stem embracing cable wire. The cable wire consists of a special material (purpose specific alloy), with the lowest thermal expansion coefficient available. Slide rings reduce the friction and pressure between the wire cable and the tree bark.

Advantages

- Suitable for diameter 5-30 cm
- No injury to plants
- Easy installation
- Stability against wind, snow, falling small branches and small fruits
- Readings directly correspond to the circumference changes

Limits

■ Elastic force of the sensor is exerted in tangential direction. The contact pressure between cable wire and stem hence depends on the curvature of the stem, i.e. the stem diameter (cf. Young-Laplace equation).: -> larger the stem radius, the lower the contact pressure between cable wire and stem surface, leading to comparability problems (cf. DC2).

Delivery

■ Complete with 5 m cables and 1 m wire cable

Options / Ordering Information

- Cable extension (please specify in meters)
- Extension of the wire cable (please specify in meters)
- Data Logger

recinical specification	
Name	Circumference Dendrometer 1 (DC1)
Suitable for plant size	Diameter 5-30 cm
Range of the sensor	11 mm
Accuracy	Dendrometer: stable offset ±4.5% Logger dependent, e.g.: CR1000: ± (0.04%+4.4 µm) DL18: ±0.1%
Resolution	0.2 - 2.6 μm (dependent on data logger used)
Linearity	1%
Thermal expansion coefficient of sensor	<0.2 μm/K
Thermal expansion coefficient of the wire cable	<1.4 ×10 ⁻⁶ /K
Operating conditions	Air temperature:-25 to 70 °C, air humidity: 0 to 100%

DC Circumference Dendrometer

www.ecomatik.de





The DC3 and DC4 are the improved versions of the DC1. The elastic force of the sensor is not applied in tangential, but in radial direction. With this physical layout, the pressure of the wire cable to the tree adjusts automatically with tree diameter (for further information please visit our internet page). Comparability of data from trees of different sizes is improved. The sensor is mounted by means of two elastic and uv-resistant rubber belts. The stem signal is received by a stem embracing cable wire (special alloy with very low thermal expansion).

Advantages

- Suitable for all tree sizes (> 5 cm)
- Contact pressure between wire cable and tree adjusts with tree diameter
- Sensitive measurements, even with very large trees
- No injury to plants
- Stability against wind, snow, falling small branches and small fruits
- Easy installation

Delivery

- Complete with 5 m cable
- Fixing materials and and 1 m wire cable

Options / Ordering Information

- Cable extension (please specify in meters)
- If necessary, cable wire length (please specify in meters)
- Data Logger

Limits

- The data must be converted (free Excel program)
- The tree must be roughly circular

Name of the C		Circumferer		Dendrometer	
Name of the Sensor		Type DC3		Type DC4	
Scope of applic	cation	slow/normal gr	owing species	fast growir	ng species
Suitable for			stem diame	eter > 5 cm	
Range of the se	enor	25.4	mm	50.8	mm
Correspond		circumference	diameter	circumference	diameter
ing range	10 cm	50	16.2	107	34.0
for tree	50 cm	35	11.3	80	25.6
diameter	100 cm	28	9.0	65	20.6
		The resolution of the	e sensor itself is infin	ite. Resolution of the	sensor readings is
Danalutian		det	ermined by the conr	nected data logger, e.	.g.
Resolution		CR1000: 3.3 µm		CR1000: 6.6 µm	
		Dendrometer logger DL18: 0.5 µm		Dendrometer logger DL18: 1.0 µm	
		V		r dependent:	•
		Max. ±1.97% of reading		Max. ±0.989	% of reading
		(stable offset)		(stable	offset)
Accuracy			Data logger de	ependent, e.g.:	
		CR1000:±(0.04% of reading+10µm)		CR1000:±(0.04% of reading+20µm)	
		Dendrometer logger DL18: ±0.1%		Dendrometer logger DL18: ±0.1%	
Temperature	sensor	< 0.2 µm / °C in the whole range			
coefficient	wire	<1.4 ×10-6/K			
Linearity		<0.7% < 0.5%		.5%	
Environment		Outdoor condition: -25 to 70°C air temperature, 0 to 100% relative air humidity		lative air humidity	
Weight of the s	ensor			47	' a
without cable		37 g 47		У	
Power supply		Stabilized Vex of 0.5 – 10 VDC, power consumption practically zero			
Material		Stainless steel, special alloy and Aluminium			
Cable length		5 m, extendable up to 100 m			

DF Fruit and Vegetable Dendrometer

www.ecomatik.de







Fruit and Vegetable Dendrometers are special dendrometers for measurements on circular fruiting bodies. The special design allows that the fruit is firmly fixed in measuring frame, without affecting its growth. Flexibly fixed on the branch, the frame sustains the weight of the fruit and relives the peduncle. The DF series comprises three different models. The DF1 for small or slow growing fruits (e.g. cherry, grape), the DF2 for medium sized and fast growing fruits (e.g. apple, orange) and the DF3 for large and fast growing fruits (e.g. pumpkin).

Advantages

- Fruits do not have to bear the weight of the dendrometers
- Measures diameter changes
- Assessment of ripeness for softening fruit types
- No Injury to fruits
- Stability against wind, snow, falling small branches and small fruits

Delivery

- Complete with 5 m cable
- Fixing materials and installation tools (wrench)

Options / Ordering Information

- Cable extension (please specify in meters)
- Customized frame size (please specify in cm)
- Data Logger

Limits

■ Not suitable for very soft and thin-skinned fruit types (e.g. such as ripe raspberries)

l echnical specifications			
	Radius dendrometer		
Name of the Sensor	Type DF1	Type DF2	Type DF3
	(former name DR)		
Scope of application	small or slow growing	medium and fast growing	large and fast growing
	fruits	fruits	fruits
Suitable for fruit diameter		arger or smaller frame sizes or	
Range of the senor	15 mm	25.4mm	50.8mm
	The resolution of the sen	sor itself is infinite. Resolution	of the sensor readings is
	determi	ned by the connected data logo	ger, e.g.
Resolution			
	CR1000:2 µm	CR1000: 3.3 µm	CR1000: 6.6 µm
	Logger DL18: 0.3 µm	Logger DL18: 0.5 µm	Logger DL18: 1.0 µm
	Dendrometer dependent:		
	Max. ± 3.3% of reading	Max. ±1.97% of reading	Max. ±0.98% of reading
	(stable offset)	(stable offset)	(stable offset)
Accuracy			
Accuracy		Data logger dependent, e.g.:	
	CR1000:±(0.04% of	CR1000:±(0.04% of	CR1000:±(0.04% of
	reading+6µm)	reading+10µm)	reading+20µm)
	Logger DL18: ±0.1%	Logger DL18: ±0.1%	Logger DL18: ±0.1%
Temperature coefficient		0.2 µm / °C in the whole range	
Linearity	<2%	< 0.7%	< 0.5%
Environment	Outdoor condition: -25 to 70°C air temperature, 0 to 100% relative air humidity		0% relative air humidity
Weight of the sensor	15 g	26g	37 g
without cable	15 9	209	37 g
Power supply	Stabilized Vex of 0	.5 - 10 VDC, power consumpti	on practically zero
Material	Stainless steel and Aluminium		
Cable length	5 m, extendable up to 100 m		

DRO Root and Aquatic Plant Dendrometer

www.ecomatik.de



The DRO Dendrometer is designed for continuous measurement of roots, aquatic plants and creepers. A soft, light resistant rubber coating protects the whole sensor from ingress of moisture, the device is waterproof. A metal clamp protects the sensor from excessive pressure exerted from overlying soil. The specific weight of the unit is similar to that of water. When used underwater, no extra load is charged on target plants by the floating instrument. It is easy to install and maintenance free. Its suitability has been proven in long-term tests (> 1 year) under below ground field conditions.

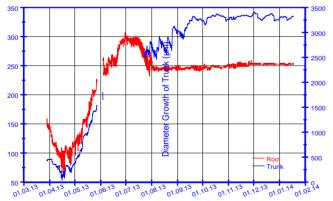
Advantages

- Waterproof, suitable for use in/on the soil and under water
- Low pressure at the measuring point
- Under water, no extra load on target
- Ideal for long-term measurement with less manpower

Limits

Only for diameter smaller than 5 cm

Data sample: Growth dynamics of stem and root in an 80-year-old spruce tree



Measurements were conducted on a mature spruce tree at the experimental site "Kranzberger Forst" of TU Munich. The stem was equipped with a circumference dendrometer (DC1) at a height of 1.3 m (diameter=44 cm). A root with a diameter of about 5 mm in a depth of 5 cm in the mineral soil was equipped with a root dendrometer (DRO). After installation, the small pit was refilled with the original soil. The measurement started at the end of March 2013 and ended in January 2014. The water-tight root dendrometer remained buried in the soil, during the whole time of investigation of more than nine months. Apart from interruptions in June and July due to a failure of the data logger, both dendrometers worked without any problems.

Delivery

Complete with 5 m cable

Options / Ordering Information

- Cable extension (please specify in meters)
- Data Logger

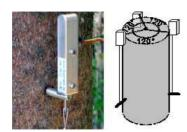
Technical specifications

Name	Root Dendrometer (DRO)
Suitable for plant size	Diameter <5 cm
Range of the sensor	11 mm
Accuracy	Dendrometer: stable offset ±4.5% Logger dependent, e.g.: CR1000: ± (0.04%+4.4 µm) DL18: ±0.1%
Resolution	0.2 - 2.6 µm (dependent on data logger used)
Linearity	<1%
Thermal expansion coefficient of sensor	<0.2 μm/K
Operating conditions	Temperature: -25 to 70 °C, in and on soil, under water

The graph shows growth dynamics of trunk (blue line, right scale) and root (Φ 5 mm, red line, left scale). Before July 2013, the root exhibited a similar growth pattern to that of the trunk. In the beginning of the measurements in March 2013, both tree parts showed a reduction of the diameter. This phenomenon can be attributed to changes in the osmotic regulation of cells, which adjusts the freezing point of cells in the course of the year (Gross et al., 1980). Radial growth started in mid-April. By the end of June, the root grew in diameter by 200 µm, while the trunk increased its diameter by 2000 µm. While the trunk showed significant growth activities during the entire growth period, the root shrank from July 2013 drastically by about 50 µm and remained until the end of the measurement with only minimal changes. Drought especially affects roots in the upper soil layers. Based on the results, we hence conclude that the root had died during the summer drought event which occurred in July/August 2013.

DV Vertical Dendrometer

www.ecomatik.de



The Vertical dendrometer is designed to determine vertical changes (not growth) of trees continuously. Tree stems and their respective sections vary in length and curvature, according to water status (short- to mid-term) wind direction and wind speed (short-term to permanent), snow and fruit load (mid-term to permanent), unbalanced growth or loss of crown parts (long-term to permanent). Vertical changes are a valuable information to assess water status and static characteristics, such as mechanical stress-strain relationships and mechanical stability of trees. Parallel measurements with three vertical dendrometers, oriented in three different cardinal directions are necessary.

Advantages

- Assessment of mechanical stress-strain relationships
- Suitable for large trees (diameter>8 cm)
- Robust installation, resistant against wind, snow, falling branches and fruits

Limits

 Trunk is injured by drilling (the damage can be minimized by tree resin)

Delivery

■ Complete with 5 m cable and 1 m wire cable

Options / Ordering Information

- Cable extension (please specify in meters)
- Installation tools (tree resin, hand drill)
- Data Logger

Name	DV Vertical Dendrometer
Suitable for plant size	Diameter > 8 cm
Range of the sensor	11 mm
Accuracy	Dendrometer: stable offset ±4.5% Logger dependent, e.g.: CR1000: ± (0.04%+4.4 µm) DL18: ±0.1%
Resolution	0.2 - 2.6 µm (dependent on data logger used)
Linearity	1%
Thermal expansion coefficient of sensor	<0.2 μm/K
Thermal expansion coefficient of the wire cable	<1.4 ×10 ⁻⁶ /K
Operating conditions	Air temperature: -25 to 70 °C, air humidity: 0 to 100%

Data Logging www.ecomatik.de

ECOMATIK dendrometers are compatible with all popular data loggers (e.g. Campbell, Delta-T, DT80). We give you support for connecting our dendrometers with the data loggers.

ECOMATIK provides the dendrometer data logger DL18 which covers all features and logging options relevant for precise and efficient dendrometer measurements



The DL18 is a battery powered, weather proof, 4channel data logger. It runs on an internal battery more than one year. It is suitable for long-term monitoring tree growth.

Technical specifications

Name	Dendrometer Data Logger (DL18)	
Memory	1 900 000 readings If you connect 4 dendrometers, and collect data every 5 minutes, the memory will store data of more than 3 years	
Resolution	0.2 µm for Dendrometer types: DD-L, DD-S, DC1, DR, DV, DRO 0.3 µm for Dendrometer types: DC2, DF 0.5 µm for Dendrometer type: DC3	
Accuracy	\pm 0.1% of reading	
Interface	USB interface to PC	
Channel	4, for connecting up to 4 dendrometers	
Logging Interval	1 sec. to 18 hours, user selectable	
Power supply	Two AAA batteries, user replaceable. New batteries will typically last one year with a logging rate of 1 minute and a sampling interval of 15 seconds or greater.	
Environment	Suitable for outdoor conditions Temperature: -20 to +70 °C (-4 to 158 °F); Air humidity: 0 to 95% RH (non condensing)	

Some of the worldwide users of our dendrometers in more than 60 countries

Universitat Politècnica de Catalunya, Barcelona Chinese Academy of Forestry, Beijing

Swiss Federal Institute for Forest, Snow and Landscape, Birmensdorf

Universität Bonn, Dendroökologisches Labor, Bonn Deutsche Forschungsgemeinschaft, Bonn

DBIO-APNA, Brussels

Vrije Universiteit Brussel, Brussels

INRA-EPHYSE, CESTAS Cedex

Brandenburgische Technische Universität, Cottbus

Debrecen University, Debrecen

Johann Heinrich von Thünen-Institut, Eberswalde

University of Erlangen-Nuremberg, Erlangen

University Duisburg-Essen, Essen

Technische Universität München, Freising

Bayerische Landesanstalt für Landwirtschaft, Freising

Justus-Liebig Universität, Gießen

Thüringer Landesanstalt für Wald, Jagd und Fischerei,

Gotha

Ernst-Moritz-Arndt-Universität, Greifswald

Universität Hamburg, Hamburg

Leibniz Universität, Hannover

Universität Innsbruck, Innsbruck

BFW, Innsbruck

Max-Planck-Institut für Biogeochmie, Jena University of Western Ontario, London

Lund University, Lund

Johannes Gutenberg University Mainz, Mainz

Ludwig-Maximilians-University Munich, München

Helmholtz Zentrum München, Neuherberg

Tulane University, New Orleans

Lamont-Doherty Earth Observatory of Columbia, New

York

USDA Forest Service, Olympia

Norwegian Univ of Life Sciences, Oslo

University of Oxford, Oxford

Helmholtz-Zentrum Potsdam, Potsdam

Beuth Hochschule für Technik Berlin, Potsdam-Bornim

CSIR Natural Resources and the Environment, Pretoria

Direction de la recherche forestière, Québec

McGill University, Québec

O3HP, St Paul-lez-Durance

National Taiwan University, Taipei

Bayerisches Amt für forstliche Saat- und Pflanzenzucht,

Teisendorf

Technische Universität Dresden, Tharandt

University of Aarhus, Tjele

University of Arizona, Tucson

Scientific publications related to Ecomatik Dendrometers

www.ecomatik.de

- Atay, E., Hucbourg, B., Drevet, A., & Lauri, P. E. (2016). Growth responses to water stress and vapour pressure deficit in nectarine. In D. Milatovic, D and Milivojevic, J and Nikolic (Ed.), III BALKAN SYMPOSIUM ON FRUIT GROWING (Vol. 1139, pp. 353–357). PO BOX 500, 3001 LEUVEN 1, BELGIUM: INT SOC HORTICULTURAL SCIENCE. GO TO
- Ford, K. R., Harrington, C. A., Bansal, S., Gould, P. J., & St. Clair, J. B. (2016). Will changes in phenology track climate change? A study of growth initiation timing in coast Douglas-fir. *Global Change Biology*, 22(11), 3712–3723. **GO TO**
- Hiltner, U., Bräuning, A., Gebrekirstos, A., Huth, A., & Fischer, R. (2016). Impacts of precipitation variability on the dynamics of a dry tropical montane forest. Ecological Modelling, 320, 92–101. **GO TO**
- He, M., Yang, B., Wang, Z., Braeuning, A., Pourtahmasi, K., & Oladi, R. (2016). Climatic forcing of xylem formation in Qilian juniper on the northeastern Tibetan Plateau. TREES-STRUCTURE AND FUNCTION, 30(3), 923–933. GO TO
- Hu, L., & Fan, Z. (2016). Stem radial growth in response to microclimate in an Asian tropical dry karst forest. Acta Ecologica Sinica, 36(5), 401–409. GO TO
- Lechthaler, S., Robert, E. M. R., Tonne, N., Prusova, A., Gerkema, E., Van As, H., ... Windt, C. W. (2016).

 Rhizophoraceae Mangrove Saplings Use Hypocotyl and Leaf Water Storage Capacity to Cope with Soil Water Salinity Changes. FRONTIERS IN PLANT SCIENCE, 7. GO TO
- Lindén, J., Fonti, P., & Esper, J. (2016). Temporal variations in microclimate cooling induced by urban trees in Mainz, Germany. Urban Forestry & Urban Greening, 20, 198–209. GO TO
- Ruehr, N. K., Gast, A., Weber, C., Daub, B., & Arneth, A. (2016). Water availability as dominant control of heat stress responses in two contrasting tree species. TREE PHYSIOLOGY, 36(2), 164–178. GO TO
- Siegmund, J. F., Sanders, T. G. M., Heinrich, I., van der Maaten, E., Simard, S., Helle, G., & Donner, R. V. (2016).

 Meteorological Drivers of Extremes in Daily Stem Radius Variations of Beech, Oak, and Pine in

 Northeastern Germany: An Event Coincidence Analysis. FRONTIERS IN PLANT SCIENCE, 7. GO TO
- Spannl, S., Volland, F., Pucha, D., Peters, T., Cueva, E., & Braeuning, A. (2016). Climate variability, tree increment patterns and ENSO-related carbon sequestration reduction of the tropical dry forest species Loxopterygium huasango of Southern Ecuador. TREES-STRUCTURE AND FUNCTION, 30(4), 1245–1258. GO TO
- Wang, W., Zhang, F., Yuan, L., Wang, Q., Zheng, K., & Zhao, C. (2016). Environmental Factors Effect on Stem Radial Variations of Picea crassifolia in Qilian Mountains, Northwestern China. FORESTS, 7(10). GO TO
- Zhang, R., Yuan, Y., Gou, X., Zhang, T., Zou, C., Ji, C., ... Li, X. (2016). Intra-annual radial growth of Schrenk spruce (Picea schrenkiana Fisch et Mey) and its response to climate on the northern slopes of the Tianshan Mountains. DENDROCHRONOLOGIA, 40, 36–42. GO TO
- Jiang, Y., Wang, B.-Q., Dong, M.-Y., Huang, Y.-M., Wang, M.-C., & Wang, B. (2015). Response of daily stem radial growth of Platycladus orientalis to environmental factors in a semi-arid area of North China. Trees, 29(1), 87–96. **GO TO**
- Oberhuber, W., Kofler, W., Schuster, R., & Wieser, G. (2015). Environmental effects on stem water deficit in cooccurring conifers exposed to soil dryness. INTERNATIONAL JOURNAL OF BIOMETEOROLOGY, 59(4), 417–426. GO TO
- Urrutia-Jalabert, R., Rossi, S., Deslauriers, A., Malhi, Y., & Lara, A. (2015). Environmental correlates of stem radius change in the endangered Fitzroya cupressoides forests of southern Chile. AGRICULTURAL AND FOREST METEOROLOGY, 200, 209–221. GO TO
- Wang, Z., Yang, B., Deslauriers, A., & Braeuning, A. (2015). Intra-annual stem radial increment response of Qilian juniper to temperature and precipitation along an altitudinal gradient in northwestern China. TREES-STRUCTURE AND FUNCTION, 29(1), 25–34. GO TO
- Xiong, W., Oren, R., Wang, Y., Yu, P., Liu, H., Cao, G., ... Zuo, H. (2015). Heterogeneity of competition at decameter scale: patches of high canopy leaf area in a shade-intolerant larch stand transpire less yet are more sensitive to drought. Tree Physiology, 35(5), 470. GO TO
- Robert, E. M. R., Jambia, A. H., Schmitz, N., De Ryck, D. J. R., De Mey, J., Kairo, J. G., ... Koedam, N. (2014). How to catch the patch? A dendrometer study of the radial increment through successive cambia in the mangrove Avicennia. ANNALS OF BOTANY, 113(4), 741–752. GO TO

Scientific publications related to Ecomatik Dendrometers


www.ecomatik.de

- Garcia-Orellana, Y., Ortuno, M. F., Conejero, W., & Ruiz-Sanchez, M. C. (2013). Diurnal variations in water relations of deficit irrigated lemon trees during fruit growth period. SPANISH JOURNAL OF AGRICULTURAL RESEARCH, 11(1), 137–145. GO TO
- Homeier, J., Leuschner, C., Bräuning, A., Cumbicus, N. L., Hertel, D., Martinson, G. O., ... Veldkamp, E. (2013). Effects of Nutrient Addition on the Productivity of Montane Forests and Implications for the Carbon Cycle. In J. Bendix, E. Beck, A. Bräuning, F. Makeschin, R. Mosandl, S. Scheu, & W. Wilcke (Eds.), Ecological Studies. Ecosystem Services, Biodiversity and Environmental Change in a Tropical Mountain Ecosystem of South Ecuador (pp. 315–329). Berlin, Heidelberg: Springer Berlin Heidelberg. GO TO
- Vieira, J., Rossi, S., Campelo, F., Freitas, H., & Nabais, C. (2013). Seasonal and daily cycles of stem radial variation of Pinus pinaster in a drought-prone environment. AGRICULTURAL AND FOREST METEOROLOGY, 180, 173–181. GO TO
- Krepkowski, J., Bräuning, A., & Gebrekirstos, A. (2011). Growth dynamics of Podocarpus falcatus. In M. Maaten-Theunissen, H. Spiecker, H. Gärtner, G. Helle, & I. Heinrich (Eds.), TRACE - Tree Rings in Archaeology, Climatology and Ecology (pp. 6–12). Potsdam, Germany. GO TO
- De Swaef, T., & Steppe, K. (2010). Linking stem diameter variations to sap flow, turgor and water potential in tomato. FUNCTIONAL PLANT BIOLOGY, 37(5), 429–438. GO TO
- Bräuning, A., Von Schnakenburg, P., Volland-Voigt, F., & Peters, T. (2008). Seasonal growth dynamics and its climate forcing in a tropical mountain rain forest in southern Ecuador. In D. Elferts, G. Brumelis, H. Gärtner, G. Helle, & G. Schleser (Eds.), TRACE Tree Rings in Archaeology, Climatology and Ecology (pp. 27–30). Riga, Latvia. Retrieved from GO TO
- Otieno, D. O., Kurz-Besson, C., Liu, J., Schmidt, M. W. T., Do, R. V.-L., David, T. S., ... Tenhunen, J. D. (2006). Seasonal variations in soil and plant water status in a Quercus suber L. Stand: roots as determinants of tree productivity and survival in the mediterranean-type ecosystem. PLANT AND SOIL, 283(1–2), 119–135. GO TO
- Bräuning, A., & Burchardt, I. (2006). Detection of growth dynamics in tree species of a tropical mountain rain forest in southern Ecuador. In I. Heinrich, H. Gärtner, M. Monbaron, & G. Schleser (Eds.), TRACE Tree Rings in Archaeology, Climatology and Ecology (pp. 127 131). Fribourg, Switzerland. GO TO
- Liu J.C., Firsching B.M., Payer H.D. (1995): Untersuchungen zur Wirkung von Stoffeinträgen, Trockenheit, Ernährung und Ozon auf die Fichtenerkrankung am Wank in den Kalkalpen. GSF-Bericht 18/95, 236 S.
- Liu J.C. (1995): Eine Methode zur Messung des vom Wassereffekt bereinigten Dickenzuwachses. Forstliche Forschungsberichte München, 153, 40-44.
- Liu J.C., Häberle K.H., Loris K. (1994): Untersuchungen zum Einfluß des Matrixpotentials auf Stammdickenänderungen von Fichten (Picea abies (L.) Karst.). Pflanzenern. Bodenk., 158, 231-234.

Not enough? Take a look at Google Scholar: dendrometer +Ecomatik (GO TO SEARCH)

SF-L Sap Flow Sensor*

www.ecomatik.de



- Continuous monitoring of sap flow in trees
- Improved "well known" Granier Sap Flow Sensor
- Accurate measurement of night-time sap flow
- Enhanced accuracy and reliability
- Simplified data processing
- Complete installation tools available

Introduction

The well known Granier sap flow sensor, i.e. thermal dissipation probe (Granier, 1985) uses heat as a tracer of sap flow. Due to its simplicity, reliability and affordability, Granier type sensors have become a standard technique for measuring sap flow, that is used by numerous scientists all over the world. However, the technique has always had some shortcomings, which include:

a) The Granier method arbitrarily sets the sap flow to zero every night. This contravenes the possibility of

night-time transpiration (Granier, 1987) and the fact of refilling process of tree body during the night. (Do and Rocheteau, 2002).

b) The technique ignores the effect of natural temperature gradients within the sap-wood. Such temperature gradients can range between +/- 1.5 °C (Fig. 1), causing considerable errors in the results (DO and Rocheteau, 2002).

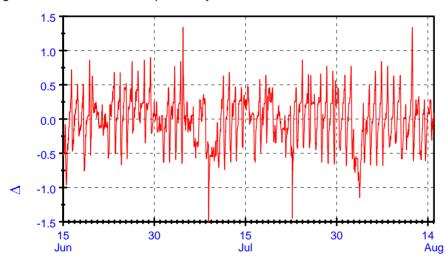


Fig. 1 Vertical temperature gradients of a 40-year old spruce tree, measured with a Granier sensor with the heating turned off.

The SF-L Sensor

The principle of the SF-L sensor accounts for variations in the natural temperature gradients within the sapwood. The method is based on two reference thermocouples (between S1 and S2, S1 and S3) to continuously record background temperature gradients (Δ TR1, Δ TR2; Fig. 2) within the sapwood. During data processing, values of the temperature differences between the heated needle (S0) and the sapwood ambient temperature (Δ T, between S1 and S0) are corrected by the arithmetic mean of Δ TR1, Δ TR2.

The new sensor therefore considerably enhances accuracy and reliability in sap flow measurements through continuous correction of natural temperature gradients in the sapwood. In contrast to the Granier technique, the SF-L sensor provides a very stable and more accurate $\Delta T max$ value (temperature difference between the heated needle and the sapwood ambient temperature when sap flow=0). The $\Delta T max$ value is attained under conditions of zero transpiration and zero tree body refilling. This means 100% air humidity and zero tree diameter expanse. The diameter changes are detectable with high accuracy using Ecomatik dendrometers (Fig. 3).

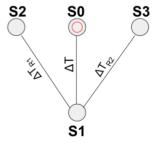


Fig. 2 Schematic diagram of the SF-L sensor

Usually there is only one universal value of ΔT max in a growth period of a tree. The ΔT values in the night are dependent on the refilling state of the tree and the nocturnal transpiration demand, they rarely attain ΔT max. Correct determination of ΔT max enables accurate measurements of nocturnal sap flow. With the SF-L sensor, data pro-cessing is also highly simplified because it is no longer necessary to search for maximum temperature differences every night.

The SF-L sensor is easy to use. All necessary tools and spare parts are available at ECOMATIK.

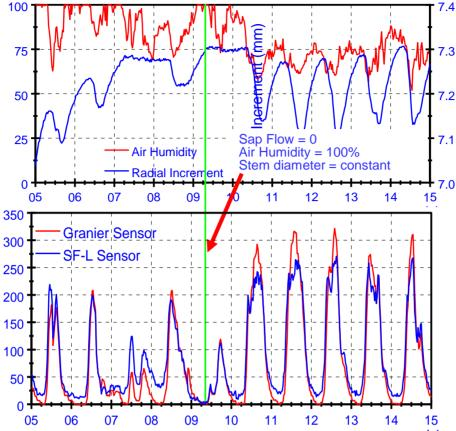


Fig. 3

Above: Air humidity and radial changes of a 40-year old spruce tree measured with an Ecomatik dendrometer type DD. Increase in diameter at night indicates that the tree continues to take up water even during nighttime hence sap flow is not zero.

Below: Comparison between sap flow measured with Granier sensor (red line) and with SF-L sensor (blue line). The Granier sensor shows zero sap flow every night while the SF-L detects zero value only on the night of 9. July, when air humidity reached 100% and the tree body fully saturated with water. Averaging the whole measurement period of more than two month (data not shown), the mean sap flow estimated via Granier and the SF-L sensor was almost identical with 75.0 and 75.22 µl cm⁻² min⁻¹ respectively. However at the short-term scale (hourly, daily), natural temperature gradients within the sapwood can occasionally lead to extensive errors of up to 50% in sap flow estimates (cf. also Do, F., & Rocheteau, A., 2002)

Technical specifications

Sensor		
Sensor composition	4 needles	
Needle size	33 mm length, 1.5 mm diameter	
Heating zone	20 mm from top of the needle	
Cable length	5 m, extendable to 20 m	
Tree size	Diameter > 8 cm	
Power consumption	0.2 W +/-5%, 84 mA DC, stabilized	
Output	-100 μV to 1000 μV DC	
Data Recording	3 differential channels required	
Power supply		
Input	12 V DC	
Output	84 mA stabilized, suitable for 1 to 3 SF-L sensors	

Cited references

Do, F., & Rocheteau, A. (2002). Influence of natural temperature gradients on measurements of xylem sap flow with thermal dissipation probes. 1. Field observations and possible remedies. *TREE PHYSIOLOGY*, 22(9), 641–648. GO TO


Do, F., & Rocheteau, A. (2002). Influence of natural temperature gradients on measurements of xylem sap flow with thermal dissipation probes. 2. Advantages and calibration of a noncontinuous heating system. TREE PHYSIOLOGY, 22(9), 649–654. GO TO

Granier, A. (1987). SAP FLOW MEASUREMENTS IN DOUGLAS-FIR TREE TRUNKS BY MEANS OF A NEW THERMAL METHOD. ANNALES DES SCIENCES FORESTIERES, 44(1), 1–14. GO TO

Granier, A. (1985). A NEW METHOD OF SAP FLOW MEASUREMENT IN TREE STEMS. ANNALES DES SCIENCES FORESTIERES, 42(2), 193–200. GO TO

SF-G Sap Flow Sensor

www.ecomatik.de



Introduction

The SF-G is the well-known thermal dissipation probe (TDP) developed by André Granier (1985) for measuring sap flow in trees. The sensor consists of two identical manufactured needles with copper-constantan thermocouples and a special heating wire. The two needles are inserted into the sapwood, one above the other 15 cm apart directly below. The top needle is heated with constant energy supply (=constant current source). The resulting temperature difference (ΔT) between the two needles (above heated and below unheated) correlates with the sap-flow-density.

Sensor composition	2 needles
Needle size	33 mm length, 1.5 mm diameter
Heating zone	20 mm from top of the needle
Cable length	5 m, extendable to 20 m
Tree size	Diameter >2 cm
Power consumption	0.2 W +/-5%, 84 mA DC, stabilized
Output	100 μV to 800 μV DC
Logger requirement	1 differential channel

Sap Flow 18

Scientific publications related to Ecomatik sap flow sensors www.ecomatik.de

Li, Z., Yu, P., Wang, Y., Webb, A. A., He, C., Wang, Y., & Yang, L. (2016). A model coupling the effects of soil moisture and potential evaporation on the tree transpiration of a semi-arid larch plantation. *Ecohydrology*, n/a--n/a. **GO TO**

- Lindén, J., Fonti, P., & Esper, J. (2016). Temporal variations in microclimate cooling induced by urban trees in Mainz, Germany. *Urban Forestry & Urban Greening*, 20, 198–209. **GO TO**
- Liu, X., Nie, Y., Luo, T., Yu, J., Shen, W., & Zhang, L. (2016). Seasonal Shift in Climatic Limiting Factors on Tree Transpiration: Evidence from Sap Flow Observations at Alpine Treelines in Southeast Tibet. *Frontiers in Plant Science*, 7. **GO TO**
- Peng, S., Chen, Y., & Cao, Y. (2016). Simulating Water-Use Efficiency of Piceacrassi folia Forest under Representative Concentration Pathway Scenarios in the Qilian Mountains of Northwest China. *Forests*, 7(7), 140. GO TO
- Rabbel, I., Diekkrüger, B., Voigt, H., & Neuwirth, B. (2016). Comparing ∆Tmax Determination Approaches for Granier-Based Sapflow Estimations. *Sensors*, *16*(12). GO TO
- Bogena, H. R., Bol, R., Borchard, N., Brueggemann, N., Diekkrueger, B., Druee, C., ... Vereecken, H. (2015). A terrestrial observatory approach to the integrated investigation of the effects of deforestation on water, energy, and matter fluxes. *SCIENCE CHINA-EARTH SCIENCES*, *58*(1), 61–75. **GO TO**
- Jian, S., Zhao, C., Fang, S., & Yu, K. (2015). Effects of different vegetation restoration on soil water storage and water balance in the Chinese Loess Plateau. *Agricultural and Forest Meteorology*, 206, 85–96. GO TO
- Xiong, W., Oren, R., Wang, Y., Yu, P., Liu, H., Cao, G., ... Zuo, H. (2015). Heterogeneity of competition at decameter scale: patches of high canopy leaf area in a shade-intolerant larch stand transpire less yet are more sensitive to drought. *Tree Physiology*, 35(5), 470. GO TO
- Chu, H.-S., Chang, S.-C., Klemm, O., Lai, C.-W., Lin, Y.-Z., Wu, C.-C., ... Hsia, Y.-J. (2014). Does canopy wetness matter? Evapotranspiration from a subtropical montane cloud forest in Taiwan. *Hydrological Processes*, *28*(3), 1190–1214. GO TO
- Yu, P., Wang, Y., Du, A., Guan, W., Feger, K.-H., Schwärzel, K., ... Pan, S. (2013). The effect of site conditions on flow after forestation in a dryland region of China. *Agricultural and Forest Meteorology*, 178–179, 66–74. **GO TO**
- Lin, Y., Wang, G. X., Guo, J. Y., & Sun, X. Y. (2012). Quantifying evapotranspiration and its components in a coniferous subalpine forest in Southwest China. *Hydrological Processes*, 26(20), 3032–3040. GO TO
- Escalona, J. M., & Ribas-Carbó, M. (2010). Methodologies for the Measurement of Water Flow in Grapevines. In *Methodologies and Results in Grapevine Research* (pp. 57–69). Dordrecht: Springer Netherlands. **GO TO**
- Kanalas, P., Fenyvesi, A., Kis, J., Szőllősi, E., Oláh, V., Ander, I., & Mészáros, I. (2010). Seasonal and diurnal variability in sap flow intensity of mature sessile oak (Quercus petraea (Matt.) Liebl.) trees in relation to microclimatic conditions. *Acta Biologica Hungarica*, *61*(Supplement 1), 95–108. **GO TO**
- Liu J C, Firsching B M, Payer H D (1995): Untersuchungen zur Wirkung von Stoffeinträgen, Trockenheit, Ernährung und Ozon auf die Fichtenerkrankung am Wank in den Kalkalpen. GSF-Bericht 18/95, 236 S.

Not enough? Take a look at Google Scholar: "sap flow" +Ecomatik (GO TO SEARCH)

Leaf Temperature Sensor (NEW) *

www.ecomatik.de



Type LAT-B2: Broad leaf version of the LAT-Sensor (<u>L</u>eaf-&-<u>A</u>ir-<u>T</u>emperature)

- Direct, continuous and highly accurate, measurements of leaf (Tleaf) and air temperature (Tair).
- Dual-probe matching for highest precision of leaf-to-air temperature difference (ΔTleaf-air)
- Small and light-weight sensor with minimal load on the leaf
- Sensor signal in mV, recordable with most common data loggers
- Suitable for measurements under field conditions
- Extremely low power consumption
- Easy installation

Why we is are the causes of leaf-to-air temperature differences?

It is an everyday experience that surface temperatures of sun exposed, non-heated objects diverge from actual ambient air temperature (Δ Tleaf-air). Simplified, the phenomenon can be reduced to three main components:

1. Different energy influx:

Exposed to solar radiation, differing optical properties (abso rptivity, reflectivity and transmissivity) of the regarded object and the air result in different magnitudes of energy input, which is converted into thermal energy.

2. Different thermic capacity:

The specific capacity of a substance to store thermal energy is defined as the amount of energy that is needed to increase the temperature of one mole of the respective substance by 1 Kelvin. Objects of different composition and/or density therefore diverge in their heat storage capacity and hence in their temperature change at equal energy input.

3. Different energy outflux:

Electromagnetic energy flux: The ability of a surface to emit radiation energy (emissivity, ϵ) is defined relative to an idealized black body of the same temperature. Referred to a black body with $\epsilon=1$ the emissivity of a surface can range between 1 and 0. The ability of a surface to emit radiation energy thereby depends on its composition and optical properties.

Sensible heat flux: From an object with higher temperature than the surrounding medium (e.g. air), a large part of heat energy is dissipated via convection. The magnitude of this energy flux depends on various properties of the object and the medium (i.a. ΔT, thermal conductivity, heat capacity). In this context the calm layer above the object surface (boundary layer) is of special importance for the convective heat flux. Thickness and hence conductivity of the boundary layer depends on structure and seize of the surface as well as wind speed.

Latent heat flux: This part of the heat balance is relevant in cases were a part of the heat energy is consumed fo r phase transition (e.g. liquid water to water vapor), suc h as in transpiring leaves. In the same way how transpiration cools our skin when we are sweating, the leave s are cooled as a result of transpiration

Why do we need to know leaf temperature?

 Physiological and ecological temperature limits (stress monitoring):

At both ends of the species specific temperature range we observe lethal temperature limits (chilling, heat stress). The only reliable parameter to identify leaf temperature stress (for monitoring as well as early-warning systems in smart farming) is the actual leaf surface temperature.

Leaf functioning:

Due to their central function as photosynthesis organs, leaves have to be located at exposed positions of the plant body and are hence strongly affected by instantaneous climatic conditions. Thereby, diurnal temperature changes of tens of °C are no exception, whereas all chemical reactions and hence whole leaf physiology depends on leaf temperature.

• <u>Plant ecological</u>, <u>physiological as well as agricultural</u> modelling (yield, pest and pathogen):

Actual leaf temperature is decisive for physiological functioning, at the leaf as well as the whole plant level and therefore a key input parameter in modelling (i.a. species distribution, assimilation, transpiration, pathogen and herbivore development, stomatal conductance, microclimate effect of the canopy, O3-uptake, 13C and 18O of assimilates). Continuous and precise measurements of the actual leaf temperature can substantially improve model reliability in plant research as well as in smart agriculture.

The LAT sensor as solution and its principle of measurement

Air temperature measurements are reliable and affordable. Notwithstanding, the parameter cannot be readily employed as surrogate for leaf temperature (cf. explanation above). Additionally to local air temperature (Tair), actual leaf temperature (Tleaf) and the temperature difference between ambient air and the leaf surface (Δ Tleaf-air) are most important.

In case of the LAT-C for coniferous species, local absolute air temperature is measured by means of a highly precise micro thermistor. Additionally multiple thin thermocouples (10-fold) are employed to measure $\Delta Tleafair$, in order to enable representative (integrating temperature signal of 10 needle leaves) and high resolution measurements.

In case of the LAT-B2, both Tair and Tleaf are measured by means of two highly precise micro thermistors. Individual matching of the thermistor couple ensures maximum accuracy of Δ Tleaf-air.

Advantages of the employed measurement principle

- The additive signal of multiple thermocouples is strong enough for a direct recording with most of the available data loggers. Without the need for electronic or software based amplification, the measurement signal is obtained with a very high signal-to-noise ratio.
- 2. Multiple, spatially distributed measurement points in direct contact with a sample of 10 needles, provide an integrative temperature signal of the needle surface.

- Consisting of very thin elements, the sensor stays lightweight and shading effects can be neglected, although the sensor may span a substantial part of the leaf.
- Neglectable heat capacity of the very thin thermocouples, enable measurements with high temporal resolution also under non-steady-state conditions.
- Whereas unknown optical leaf properties (i.e. emissivity) affect the precision of optical temperature measurements, the direct measurement with the LAT sensors is free of such errors.

Data sample: Temperature difference between upper leaf surface and ambient air

Temperature differences between the upper leaf surface and ambient air (ΔTleaf-air) were measured with a LAT-B2 sensor installed on a sun exposed leaf of a mature beech tree at the experimental site "Kranzberger Forst" of TU Munich. Shown is a two-week section of the total data series of over three months in 2016. Under conditions of ample soil water availability during the whole period. maximum ΔTleaf-air values reached up to 4°C. However, substantially higher ΔT values are to be expected under drought, when plants reduce leaf transpiration to save water. Comparing the highlighted data (1.-2 and 6.- 8. of August) of ΔTleaf-air, air temperature (Tair) and solar radiation (PPFD), it becomes evident that, ΔTleaf-air depended mainly on solar radiation but not on Tair. Additionally to often unknown leaf transpiration rates (i.e. latent heat flux), this aspect illustrates another potential source of error, when mere Tair is employed in plant ecological modelling instead of Tleaf.

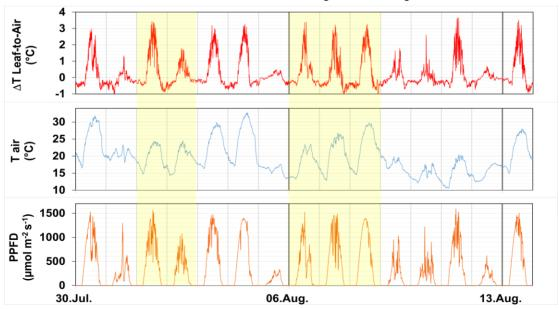


Fig. 1: Comparison of temperature difference between leaf surface and ambient air (△Tleaf-air), air temperature (Tair) and solar radiation (PPFD).

<u>Upper:</u> Diurnal variations in temperature difference between upper leaf surface and ambient air (∆Tleaf-air, measured via LAT-B2 sensor) of a sun exposed leaf of a mature beech tree at the experimental site "Kranzberger Forst" of the TU Munich.

<u>Middle:</u> Diurnal variations in air temperature (Tair, measured via LAT-B2 sensor), at canopy height (27m above ground) <u>Lower:</u> Diurnal variations in solar radiation above canopy, given in photosynthetic photon flux density (PPFD)

LAT Leaf-&-Air-Temperature Sensor

www.ecomatik.de



The LAT-C is a highly precise sensors for continuous measurements of temperature differences between needle surface and air (Δ Tleaf-air) as well as local absolute air temperature (Tair). Temperature signals are captured by means of a very thin chain (10-fold) of thermocouples and a air-sided, highly precise micro thermistor. Distributed over the leaf or needle surface, multiple measurement points are in direct contact with the leaf or needle surface, providing a spatially integrative and hence representative temperature signal. LAT-C sensors are very light-weight and either mounted on the leaf blade with a carbon frame, or directly attached to the needles themselves.

Advantages

- Precise and continuous measurement of leaf-to-air temperature difference and local absolute air temperature
- Multiple measurement points distributed over leaf/needle surface, spatially integrative sensor signal
- Minimal load on the target, no injury to plants
- Installation resistant against wind and rain
- Leaf/needle size and shape specific ordering possible

Limits

 Not suitable for sizes smaller than 3 cm (leaf) and 3mm (needle)

Delivery

- Complete with 5 m cable
- Fixing materials and installation tools

Options / Ordering Information

- Cable extension (50m max, please specify in meters)
- If necessary, adjustments for different leaf sizes and shapes are possible

	Leaf-&-Air Temperature Sensor	
Name	LAT-C (conifer needle type)	
Application position, Suitable for needle size	Conifer needle surface, needle length > 3mm	
Range of the sensor - thermopile (∆Tleaf-to-air) - thermistor (Tair)	$\Delta T = +/- 20^{\circ} \text{ C}$ Tair = -40 to 125° C	
Accuracy - thermopile (∆Tleaf-to-air) - thermistor (Tair)	CR1000: +/-(0.06%*reading+0.01° C) CR1000: +/- 0.2 ° C	
Resolution - thermopile (∆Tleaf-to-air) - thermistor (Tair)	- Theoretically infinite, depends on data logger. (e.g. CR1000-Logger with 1 μV resolution within a Signal range of +/- 7.5 mV: 0.0025° C) - Theoretically infinite, depends on data logger (e.g. CR1000-Logger with 667 μV resolution within a Signal range of +/- 2500mV: 0.1° C)	
Size and weight	2 cm x 2 cm x 0.1 cm, ca. 2 g	
Output signal type - thermopile (∆Tleaf-to-air) - thermistor (Tair)	- At a ΔT range of +/- 20° C signal ranges within \pm 8.5 mV - Supplied with 2500 mV, output signal is 0 to 2500mV	
Power supply - thermopile (∆Tleaf-to-air) - thermistor (Tair)	- Not required - Excitation voltage Vex usually switched 2500 mV, power up 100ms max. power consumption negligible.	
Operating conditions	Air temperature: -25 to 70 ° C, air humidity: 0 to 100%	



The LAT-B2 (Leaf-&-Air-Temperature Broadleaf type) is a highly precise sensor for continuous measurements of leaf surface and ambient air temperatures. Absolute air temperature (Tair) and leaf temperature (Tleaf) are measured via two highly precise micro thermistor probes. Sensor-individual matching of the two probes, ensures high precision of leaf-to-air temperature difference (Δ Tleaf-air). Designed for broad leaves, the sensor is mounted at the leaf by means of a ultra-light-weight carbon frame.

Advantages

- Precise and continuous measurement of leaf-toair temperature difference
- Sensor output in mV, recordable with most of the common data loggers, no calibration for signal transformation in °C
- Minimal load on the target, no injury to plants
- Installation resistant against wind and rain
- Leaf size and shape specific ordering possible

Limits

■ Not suitable for leaf sizes smaller than 3 cm

Delivery

- Complete with 5 m cable
- Fixing materials and installation tools

Options / Ordering Information

- Cable extension (50m max, please specify in meters)
- If necessary, adjustments for different leaf sizes and shapes are possible
- Data Logger with integrated light, air humidity and air temperature sensors.

Name	LAT-B2 : Leaf-&-Air Temperature Sensor, broadleaf type	
Application position, suitable for leaf size	Leaf surface, standard size for leaves between > 3 to 20 cm length	
Range of the sensor	-40 to 125° C	
Accuracy	Sensor dependent: Absolute accuracy of Tair &Tleaf: +/- 0.2 ° C	
Resolution	Theoretically infinite, depends on data logger (e.g.: 0.1° C)	
Size and weight	2 cm x 2 cm x 0.1 cm, ca. 2 g	
Output signal type	Supplied with 2500 mV, output signal is 0 to 2500mV	
Power supply	Excitation voltage Vex usually switched 2500 mV, power up 100ms max. Power consumption negligible.	
Operating conditions	Air temperature: -25 to 70 ° C, air humidity: 0 to 100%	

Equitensiometer*

www.ecomatik.de



Type EQ15/Adapter: Equipped with screw adapter to connect with an extension tube, enabling deep soil installation

- Highly accurate instrument for measuring soil matric potential
- Due to a patented technique long-term measuring stability
- Covers a very wide range of matric potential that is most relevant for plant grow (from 0 to -1500 kPa)
- Individually calibrated sensors
- Maintenance-free for outdoor conditions, not affected by over-range
- Independent operation on a wide range of soil types and conditions
- Very low power consumption
- Easy installation
- Data recording with data logger or display with simple voltmeter
- More than 5 years field testing

What is matric potential?

There are two ways to measure soil moisture status, namely: Soil water content (swc) and soil water potential (ψ s). Soil water content describes the amount of water in a given amount of soil relative to the mass of oven-dried soil. Matric potential (ψ m), defined as the amount of work that must be done per unit quantity of pure water in order to transport reversibly and isothermally an infinitesimal quantity of water, identical in composition to the soil water, from a pool at an elevation and the external gas pressure of the point under consideration (Glossary of Soil Science Terms, Soil Science Society of America (SSSA), July 2000). If the specified quantity is volume, the potential is referred to as pressure (Pascal). Matric potential describes the moisture tension, or in other words the suction, resulting from combined effects of capillarity and adsorptive forces within the soil matrix. In non-saline soils, the osmotic component (yo) of total soil water potential (ψs) can be neglected and matric potential remains the single main component of total soil water potential. The total soil water potential can be equated to the matric potential.

Why we need matric potential?

Plant-water relation studies, as well as irrigation control in automated agricultural production systems require meaningful and comparable information on soil water availability (dryness of soil). The plant physiologically relevant parameter for soil water availability is soil water potential (ψ s), and not water content (swc). The two are however, related parameters:

Soil Water Availability = Water Potential = f(Water Content, Soil Properties)

Soil water availability is, therefore, accurately described by its water potential, which is a function of water content and the soil properties. Hence, from soil water content alone it is neither possible to derive a physiologically meaningful quantification of soil water availability nor comparable results for different soil types. For example, a given plant could be turgid and growing very well in a sandy soil with 10% water content, but in clay soil with the same water content, the same plant could be wilting and dying.

Even if data on both water content and soil properties are available, the derivation of water potential from them is not simple, calling for actual measurements of soil water potential.

Due to lack of practicable instruments for measuring soil water potential under field conditions scientists have often used water content measurements to study soil-waterplant relationships. The disadvantage of such water content related studies is that the results cannot be reproduced and compared under different soil conditions. Many scientists have been working on plant-water relations to assist farmers identify the threshold value for irrigation water supply and several publications exist to the effect. However, none is able to answer the question; "How much soil moisture should I keep to meet optimal demands of my plants?" On a global context, this has lead to enormous loss of water resources. This problem could be solved, if future research efforts and the irrigation management strategies would be based on the quantification of soil water potential instead of soil water content.

Principle of operation

Equitensiometer consists of two parts: water content sensor and equilibrium body. The water content sensor is permanently embedded in the equilibrium body and determines the water content of the equilibrium body instantaneously. The equilibrium body has a stable soil moisture characteristic.

During measurements, the equilibrium body acquires matric potential of the surrounding soil and the corresponding water content of the equilibrium body is recorded by the embedded water content sensor. The water content signal is then converted into matric potential, via the known, sensor specific calibration function.

Comparison of techniques for measuring matric potential

The concept of describing soil water availability for plants using water potential (Ψ) is known since 1907 (E. Buckingham). Scientists and engineers long recognized the importance of this measure and several attempts have been made in the last century to build equipment that can directly measure soil water potential (Ψs) . Until the development of the EQ15 Equitensiometer there were only three existing techniques available namely: tensiometer, resistance block (gypsum block, watermark) and psychrometer. All three techniques however, have practical limitations with regard to range of operation, accuracy and costs (cf. Table below). With the EQ15, accurate monitoring of soil water potential under outdoor conditions is no longer just a pipe dream for scientists.

Comparison of techniques for measuring matric potential

Techniques	Range (kPa)	Advantages	Disadvantages
Resistance blocks	-100 to -700	1. Inexpensive	Must be calibrated individually by user Unreliable measurement Just for rough estimating the matric potential
Psychrometer	-200 to -10000	Useful in very dry soil Measures totals water potential	 Does not function in wet soil Sensitive to temperature gradients in the soil Expensive Not suitable for outdoor conditions
Tensiometer	0 to -85	1. Relatively reliable	Does not function in dry soil Costly maintenance and service Not suitable for monitoring water availability for plants
EQ 15 Equitensiometer	0 to -1500	Reliable measurements Covers a very wide range of matric potential that is most relevant for plant growth Maintenance-free measurement	1. No linear output

Working with Equitensiometer

Accuracy and Range

Equitensiometers are individually calibrated during production and every sensor has its own calibration certificate. This guarantees high sensor accuracy.

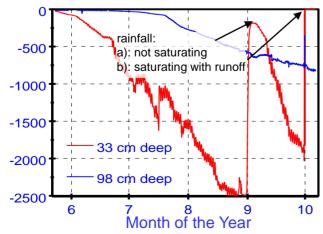


Fig. 1 Course of matric potential in a Quercus suber Stand Very dry soil conditions in the upper soil (low matric potential, red line), relatively moist soil conditions in the lower soil (higher matric potential, blue line). Rainfall events: a, not saturating; b, saturating with runoff (peak of the blue graph).

A standard version sensor has a measuring range from 0 to -1500 kPa (0 to -15 bar). For special requirements, the range can be extended up to -2500 kPa (-25 bar; Fig. 1), but with reduced accuracy. A refill such as in transducer tensiometer is also not necessary.

Effect of soil properties on the measurements

Unlike water content, water potential is an absolute measure and is independent of physical soil properties. For this reason the performance of Equitensiometer is not affected by the variation of physical soil properties (density, clay/sand/stone content and organic matter content).

The matric potential is derived from water content read within the equilibrium body. This is a decisive deviation from the gypsum block, which converts the electrical conductivity of soil solution to matric potential and is very

sensitive to conductivity of the soil solution. Thus the EQ15 operates within a wide range of conditions and is independent of the soil chemical properties. However, in saline soils with conductivity>1 mS/cm, the results may be shifted to the dry range.

Hysteresis

Equitensiometer is especially suitable for continuously monitoring matric soil water potential. The equilibrium body consists of materials with a higher water conductivity than any soil types. Under natural or irrigation conditions, the sensor can accurately follow any changes in soil matric potential without hysteresis (see fig. 2). But under artificial conditions if the matric potential is rapidly changed by more than 20 kPa/minute, the sensor may show a hysteresis effect. The necessary equilibration time limits the viability of instantaneous measurements with the Equitensiometer.

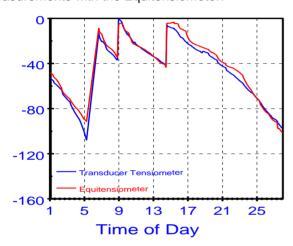


Fig. 2: Comparing the sensitivity of the EQ15 (red line) with transducer tensiometer (blue line). The soil was periodically irrigated. Either during the wetting or drying phases there were no significant differences between both sensors.

Long term measurements

Fig. 4 shows results from Equitensiometer, when measurements were conducted in two neighbouring spruce and beech stands in Bavaria. The sensors worked for more than two years without any maintenance effort.

Installation

The EQ15 is easy to install. The sensor is installed at the desired depth by burrowing and refilling the hole. In case of stony soil the sensor should be covered with quartz powder (or soil material with particle size between 20 to 100 μ m) to improve the con-tact between the equilibrium body and soil. For installation in deep soil the use of the type EQ15/Adapter with an extension tube is recommended. The disturbed soil structure does not affect the sensor performance.

Data recording and Data processing

The Equitensiometer output is volt and ranges between 100 and 1000 mV. Any data logger with function of voltage measurement can be used for continuous data recording. For discontinuous measurements, the data can be read out with a simple voltmeter. Ecomatik supplies different logger types for different requirements.

Each Equitensiometer is provided with its own calibration certificate (Fig. 3), which gives the relationship between mV output, as read by the Equitensiometer, and its corresponding matric water potential in kPa. With the calibration certificate (Fig. 3), the data output can easily be automatically converted into kPa by data logger or by calculating using a computer.

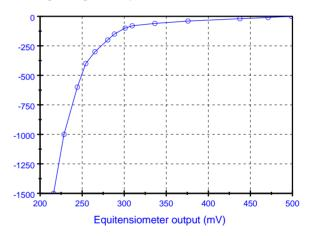


Fig. 3 Typical Calibration data of Equitensiometer

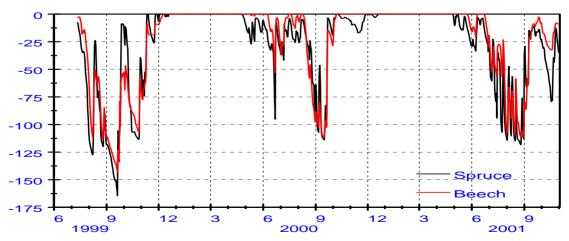


Fig. 4 Matric water potential in two neighbouring spruce and beech stands in Bavaria continu-ously measured with Equitensiometers. Corresponding to the transpiration characteristics the soil under spruce stand in Spring and in late Autumn is dryer than under beech stand (Unpublished data of Technical University of Munich).

Technical specification

Measuring	Matric potential of the soil.
parameter	
Range	0 to −1500 (-2500) kPa or 0 to −15 (-25) bar.
Accuracy	Between 0 kPa and -100 kPa: ±10 kPa.
	Between -100 kPa and -1500 kPa: 10%.
Hysteresis	Very low, can accurately follow any changes of
	matric potential in soils.
Use area	Monitoring of soil hydrology, plant physiology, soil
	water status, Irrigation control etc.
Environment	Wide range of soil types for long periods.
Interface	Input requirements: 5-15 V DC, Current consump-
	tion: max. 23 mA, Output signal: 100 -800 mV DC.
Case material	Stainless steel.
Dimensions	Length \times width \times thickness = 17 cm \times 4 cm \times 2 cm,
and weight	standard cable length: 5 m, max. Length: 100 m,
	weight: 350 g without cable.

Ordering Information

EQ15/Basic	Basic version for use in
	shallow soils
EQ15/Adapter	Equipped with a screw to
	connect with an
	extension tube, enabling
	installation in deep soils.
EQ15/Tube-1m	1 m PVC extension tube.
EQ15/Tube-2m	2 m PVC extension tube.
EQ15/Cable	Additional cable fitted to
	EQ15. Max. recommen-
	ded length 100 m.
Quartz powder	To improve the contact
	of EQ15 to soil, recom-
	mended for use in stony
	soils.
Data Logger	On request.

Scientific publications related to Ecomatik equitensiometers

- Gu, D., Zhen, F., Hannaway, D. B., Zhu, Y., Liu, L., Cao, W., & Tang, L. (2017). Quantitative Classification of Rice (Oryza sativa L.) Root Length and Diameter Using Image Analysis. *PLOS ONE*, *12*(1), e0169968. GO TO
- Zeiter, M., Schärrer, S., Zweifel, R., Newbery, D. M., & Stampfli, A. (2016). Timing of extreme drought modifies reproductive output in semi-natural grassland. *Journal of Vegetation Science*, 27(2), 238–248. GO TO
- Schmidt, M. W. T., Schreiber, D., Correia, A., Ribeiro, N., Surový, P., Otieno, D., ... Pereira, J. S. (2009). SAP FLOW IN CORK OAK TREES AT TWO CONTRASTING SITES IN PORTUGAL. *Acta Horticulturae*, (846), 345–352. **GO TO**
- Otieno, D. O., Schmidt, M. W. T., Kurz-Besson, C., Do Vale, R. L., Pereira, J. S., & Tenhunen, J. D. (2007). Regulation of transpirational water loss in Quercus suber trees in a Mediterranean-type ecosystem. *Tree Physiology*, 27(8), 1179–1187. GO TO
- Kurz-Besson, C., Otieno, D., Lobo do Vale, R., Siegwolf, R., Schmidt, M., Herd, A., ... Chaves, M. (2006). Hydraulic Lift in Cork Oak Trees in a Savannah-Type Mediterranean Ecosystem and its Contribution to the Local Water Balance. *Plant and Soil*, 282(1–2), 361–378. GO TO
- Werner, C., Unger, S., Pereira, J. S., Maia, R., David, T. S., Kurz-Besson, C., ... Máguas, C. (2006). Importance of short-term dynamics in carbon isotope ratios of ecosystem respiration (? 13 C R) in a Mediterranean oak woodland and linkage to environmental factors. *New Phytologist*, 172(2), 330–346. GO TO
- Thomas, V. F. D., Braun, S., & Flückiger, W. (2006). Effects of simultaneous ozone exposure and nitrogen loads on carbohydrate concentrations, biomass, growth, and nutrient concentrations of young beech trees (Fagus sylvatica). *Environmental Pollution*, 143(2), 341–354. GO TO
- Otieno, D. O., Kurz-Besson, C., Liu, J., Schmidt, M. W. T., Do, R. V.-L., David, T. S., ... Tenhunen, J. D. (2006). Seasonal variations in soil and plant water status in a Quercus suber L. Stand: roots as determinants of tree productivity and survival in the mediterranean-type ecosystem. *PLANT AND SOIL*, 283(1–2), 119–135. GO TO
- Wieser, G., Gigele, T., & Pausch, H. (2005). The carbon budget of an adult Pinus cembra tree at the alpine timberline in the Central Austrian Alps. *European Journal of Forest Research*, 124(1), 1–8. GO TO
- Thomas, V. F. D., Braun, S., & Flückiger, W. (2005). Effects of simultaneous ozone exposure and nitrogen loads on carbohydrate concentrations, biomass, and growth of young spruce trees (Picea abies). *Environmental Pollution*, 137(3), 507–516. GO TO
- Braun, S., Zugmaier, U., Thomas, V., & Flückiger, W. (2004). Carbohydrate concentrations in different plant parts of young beech and spruce along a gradient of ozone pollution. *Atmospheric Environment*, 38(15), 2399–2407. GO TO
- Wieser, G. (2004). Seasonal variation of soil respiration in a Pinus cembra forest at the upper timberline in the Central Austrian Alps. *Tree Physiology*, 24(4), 475–480. GO TO

27 References

Some of our customers

www.ecomatik.de

Argentinia

CONICET-INTA EEA Bariloche, Grupo de Ecología Foresta, Bariloche

IANIGLA-CONICET, Mendoza

Australia

PlantSensors, Nakara

Austria

Universität Innsbruck, Institut für Botanik, Innsbruck BFW, Abt Ökophysiologie der Alpinen Waldgrenze, Innsbruck Universität Wien, Department of Geography and Regional Research UZA II, Wien

Pessl Instruments GmbH, Weiz

Belgium

Vrije Universiteit Brussel, WE-DBIO-APNA, Brussels

Vrije Universteit Brussel, Toegepaste Ecologie & Milieubiologie, Gent

Vrije Universteit Brussel, ETRO Department Building Ke, room Ke.3.22. Brussels

Laboratory for Wood Biology and Xylarium, Royal Museum for Central Africa, Tervuren

Brasil

Fundacao de Desenvolvimento Científico E Curtural-Fundecc, Campus da Univesidade Federal de Lavras

Bulgaria

DANS PHARMA, Sofia

Canada

Direction de la recherche forestière, Ministère des Ressources naturelles et de la Faune, Québec

McGill University, Department of Natural Resource Sciences, Québec

University of Western Ontario, Department of Geography, London

Macdonald Campus of McGill University, Department of Natural Resource Sciences, Québec

Chile

MorpH2O SA Latinoamerica S.A, Buin

China

LICA United Technology LimitedBeijing

Beijing Channel Scientific Instruments Co., Ltd. Beijing Chinese Academy of Forestry, Research Institute of Forest Ecology, Environment and Protection, Beijing

Xishuangbanna Tropical Botanical Garden (CAS), Yunnan

Colombia

Departamento Administrativo. Cali - Valle del Cauca

Denmark

University of Aarhus, Faculty of Agricultural Sciences, Dept. of Agroecology and Environment, Tjele

Ecuador

Sistemas Tecnológicos, Quito

France

AgriscopeLunel

O3HP St Michel l'Observatoire

INRA-EPHYSE, Site de Recherches Forêt Bois de Pierroton, CESTAS Cedex

Germany

Universität Bochum, Geographisches Institut, Bochum Universität Cottbus, Institut für Rekultivierung

Universität der Bundeswehr München, Institut für Tiefbau, Neubiberg

Universität Freiburg, Institut für Forstbotanik und Baumphysiologie, Freiburg

Universität Freiburg, Institut für Bodenkunde und Waldernährungslehre, Freiburg

Universität Freiburg, Institut für Waldwachstum, Freiburg University of Freiburg, Meteorological Institute, Freiburg Universität Göttingen, Institut für Zuckerrübenforschung,

Universität Köln, Institut für Geophysik und Meteorologie, Köln

University of Bayreuth, Department of Plant Ecology, Bayreuth University of Stuttgart, Institute of Geography, Stuttgart Urania Agrochem GmbH, Hamburg

UP Umweltanalytische Produkte GmbHCottbus

Technische Universität München, Lehrstuhl für Ökophysiologie der Pflanzen, Freising

University of Erlangen-Nuremberg, Institute of Geography, Erlangen

Technische Universität Dresden, Institut für Bodenkunde und Standortslehre, Fakultät Forst-, Geo- und Hydrowissenschaften, Tharandt

Universität Bonn, Dendroökologisches Labor, Geographisches Institut. Bonn

Feingerätebau K.Fischer GmbH, Drebach

Justus-Liebig Universität, Institut für Pflanzenökologie, Interdisziplinäres Forschungszentrum für Umweltsicherung (IFZ), Gießen

Imtech Telecom GmbH. Potsdam

Heiko Meier NachrichtentechnikZwönitz

Bayerische Landesanstalt für Landwirtschaft, Inst. für Agrarökologie, Ökologischen Landbau und Bodenschutz, Freising

Ludwig-Maximilians-University Munich, Department of Geography, München

Beuth Hochschule für Technik Berlin, Leibniz-Institut für Agrartechnik Potsdam-Bornim

Leibniz Universität, Institut für Botanik, Hannover

Theodor Friedrichs & Co. GmbH, Schenefeld

Hochschule für Forstwirtschaft Rottenburg, Schadenweilerhof, Rottenburg am Neckar

Bayerische Landesanstalt für Landwirtschaft, Institut für Agrarökologie, Ökologischen Landbau und Bodenschutz, Freising

Johann Heinrich von Thünen-Institut, Bundesforschungsinstitut für Ländliche Räume, Wald und Fischerei, Eberswalde

University Duisburg-Essen, Dep. of Applied Botany, Essen Helmholtz-Zentrum Potsdam. Deutsches

GeoForschungsZentrum (GFZ), Potsdam

Technische Universität München, Wissenschaftszentrum Weihenstephan, Freising

Johannes Gutenberg University Mainz, Department of Geography, Mainz

University of Bonn, Department of Geography, Bonn DegersheimHeidenheim

Helmholtz Zentrum München, Institut für Bodenökologie, Neuherberg

Thüringer Landesanstalt für Wald, Jagd und Fischerei, Referat Waldzustandsüberwachung, Gotha

Umwelt-Geräte-Technik GmbH, Müncheberg

Universität Hamburg, Zentrum Holzwirtschaft, Hamburg Bayerisches Amt für forstliche Saat- und Pflanzenzucht,

Sachgebiet 3, Teisendorf

Ahlborn Mess- und Regelungstechnik GmbH, Holzkirchen University of Bonn, INRES Gartenbauwissenschaft, Bonn

Universität Bonn, Institu für Landtechnik, Bonn Brandenburgische Technische Universität, Lehrstuhl für Bodenschutz und Rekultivierung, Cottbus

Universität Hamburg, Zentrum Holzwirtschaft, Institut für Holzbiologie, Hamburg

Deutsche Forschungsgemeinschaft Bonn

Max-Planck-Institut für BiogeochemieJena

Johannes Gutenberg University Mainz, Department of Geography, Mainz

Helmholtz-Zentrum Potsdam, Deutsches GeoForschungsZentrum (GFZ), Potsdam

Helmholtz Centre for Environmental Research – UFZ, Department of Ecological Modelling, Leipzig References 28

Some of our customers

www.ecomatik.de

CEBra - Centre for Energy Technology Brandenburg e.V., Cottbus

Ernst-Moritz-Arndt-Universität, Institut für Botanik und Landschaftsökologie, Greifswald

TU Dresden, Falkultät für Forst-, Geo- und Hydrowissenschaften, Dresden

TU Dresden, Forstbotanik. AG molekulare Gehölzphysiologie, Tharandt

Ernst-Moritz-Arndt-Universität, Institut für Botanik und Landschaftsökologie, Greifswald

Technische Universität Dresden, Institute of Soil Science& Site Ecology Faculty of Forest, Geo& Hydro Sciences, Tharandt

Hungary

University of Debrecen, Department of Botany, Debrecen University of Debrecen, Centre of arts, humanities and sciencies, Debrecen

India

Miras Instruments and equipments, Chennai SHAILRON TECHNOLOGY PVT. LTD, NEW DELHI KARTHIKEYA OVERSEASB, Bhopal

Iran

Tajhiz Fanavaran Zangan Co., Tehran

Israel

Ag-sense LtdRamat-Yshay

Italy

Lombard & Marozzini srl, Rome

SIMACO di Resti Raffaello, Arezzo

Università di Padova, Anfodillo-Laboratorio IDEA, Legnaro(PD) Vivaio Forestale E.R.S.A.F., Curno (BG)

Magazzino Azienda Special, Per Regolamentazione Dei Corsi D'Acqua, Prato Isarco (BZ),

UNIVERSITA' DI TRENTO, DIVISIONE INGEGNERIA, 38050 POVO (TN)

Japan

TERRA-TECH, INC. Tokyo KAIYO DENSHI Co., Ltd. Saitama

Meiwafosis Co., Ltd., Osaka

Malaysia

Universiti Malaysia Perlis, Jejawi

Marocco

Green solutions sarIAGADIR

Sté. Phyto Consulting sarl. Aït Melloul

Mexico

Celeritas Trading & Consulting S.A. de C.V., Naucalpan de Juárez

New Zealand

Agfirst BOP ItdKatikati

AgFirst Technical Services Manager, Motueka

Netherlands

Institute of Agricultural and Environmental Engineering (IMAG-DLO), Wageningen

GLOWA Volta Project Water Management, Civil Engineering & Geosciences TU Delft

Praktijkonderzoek Plant & Omgeving (PPO), Sector Fruit, Zetten

Norway

Norwegian Univ of Life Sciences, Agresso fakturasentral, Oslo

HIGH TECH SERVICE S.A.C., Proyectos & Servicios, Miraflores- Lima

Portuga

Mezão Telecomunicações e Electrónica, Lda.PORTO SALVO Dept. Botanica e Eng. Biologica, Instituto Superior de Agronomia, Lisboa

Romania

Bessona Company SRLBacau S.C. FEDERAL EXPERT S.R.L, Bucuresti

AMEX Import Export SRL, Bucuresti

SC Eltex Echipamente Electronice Industriale srl, Bucharest EUROPANDA S.R.L

Forest Research and Management Institute (ICAS), Voluntari Ilfov

EUROPANDA S.R.L, Campulung Moldovenesc, SUCEAVA

Russia

FITO Ltd.Moscow

South Africa

Natural Resources and the Environment, CSIR, Ecosystem Processes and Dynamics, Pretoria

South Korea

Encosys CO., LTD., Room 232, 8 Dong, Anyang Kyungki-Do **Spain**

Equipos Instrumentacion y Control SL Algente, Madrid

PROQUILAB, S.A.CARTAGENA (MURCIA)

Adm Juver, slSanto Angel, Murcia

TSC (Techno-Sciences Consulting), Sevilla

Urbiotica S.L., h, La Roca del Valles

Universitat Politècnica de Catalunya, ns, Barcelona Libelium Comunicaciones Distribuidas S.L., Zaragoza

Government of Aragon, Agricultural Research and Technology Centre (CITA) Forest Ressources Unit, Zaragoza

Fundación Instituto Tecnológico de Galicia, A Coruña GEONATURA S.L., Madrid

Sweden

Lund University, Earth and Ecosystem Sciences, Lund

Switzerland

Institut für Angewandte Pflanzenbiologie, Schönebuch Swiss Federal Institute for Forest, Snow and Landscape,

Research WSL, Birmensdorf

Universität Basel, Botanisches Institut, Basel

University of Applied Sciences of Central Switzerland, Institute of Electronics, Horw

Stump ForaTec AG, Abt. Messtechnik, Naenikon

ETH Zürich, Institut für Geotechnik, Zürich

Taiwan

National Taiwan University, School of Forestry & Resource Conservation, Taipei

Jauntering International Corp., Taipei

Ming-Guan Instruments Co., Ltd., CHANGHUA CITY

Thailand

Mahidol University, Faculty of Environment and Resource Studies, Nakhon Pathom

UK

Delta-T Devices LtdCambridge

University of Oxford, School of Geography and the Environment, Oxford

Wolfson CollegeOxford

USA

Lamont-Doherty Earth Observatory of Columbia, Tree-Ring Laboratory, New York

Department of Biological Sciences, University of Alabama, Tuscaloosa

IAB Toolik 757000Fairbanks

Tulane University, Ecology and Evolutionary Biology, New Orleans

USDA Forest Service, Olympia Forestry Sciences Laboratory, Olympia

University of Arizona, Natural Resources and Environment, Tucson

Utah State University, Ecology Center UMC 5205, Logan UC Davis, Land, Air and Water Resources Plant and Environmental Sciences, Davis

Tree Consulting, Arizona

U.S. Department of Agriculture, Forest Service Pacific Northwest Research Station,

U.S. Department of Agriculture, Forest Service Pacific Southwest Research Station

Ordering Information

Details regarding ordering information, accessories, consumables and spares for our instruments can be found in our prices lists, available on request.

Payment

Our normal terms are payment in advance of shipment, or by irrevocable letter of credit. Details are available on request.

Guarantee and Service

ECOMATIK guarantees its products against defects in manufacture or material for a period of 24 months from the date of delivery. Full details of the guarantee, terms, condition of sale, and arrangements for servicing and recalibration are available on request.

ECOMATIK

Muenchner Str. 23 D-85221 Dachau/Munich Germany

Tel: +49 8131 260738 Fax: +49 8131 260736 website: www.ecomatik.de e-mail: sales@ecomatik.de